Muscle Strengthening – Lessons learnt from the Children!

Sue Maillard Clinical Specialist Physiotherapist in Paediatric Rheumatology Great Ormond Street Hospital London. UK



Juvenile Dermatomyositis
Dermatomyositis
Polymyositis

Inclusion Body Myositis

### Causes of Muscle Weakness

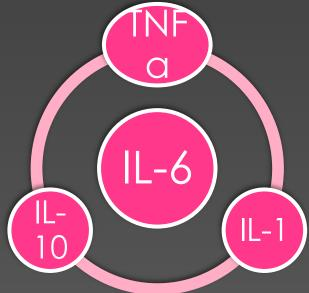
### Inflammation

> Acute onset

### De-conditioning

- Muscles loose strength within 24-48 hours
- Maximum muscle strength lost in 1<sup>st</sup> 6 weeks
- > Muscles only recover with use.

### Why Weaker Muscles? Pain ▶ Inflammation Biomechanical Reduced movement Reduced activity General 'un-wellness' Muscle imbalance Disease activity **CYTOKINES**

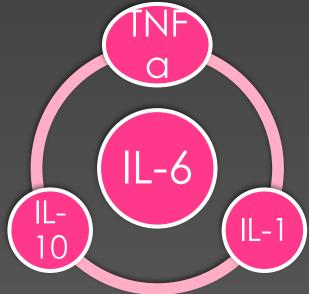


Petersen AM J physiol & pharm 2006; Mathur N Med of Inflamm 2008

## **Biomechanical Changes**

Inflammation is patchy Muscle imbalance Strong muscles get stronger > Weak muscles get weaker Abnormal forces through joints Joint instability Fatigue

# Why Weaker Muscles? Pain ▶ Inflammation Biomechanical Reduced movement Reduced activity General 'un-wellness' Muscle imbalance Disease activity



Petersen AM J physiol & pharm 2006; Mathur N Med of Inflamm 2008



#### Inhibits contractile function

- Reduced contractile force
- Blunts muscle response to calcium activation

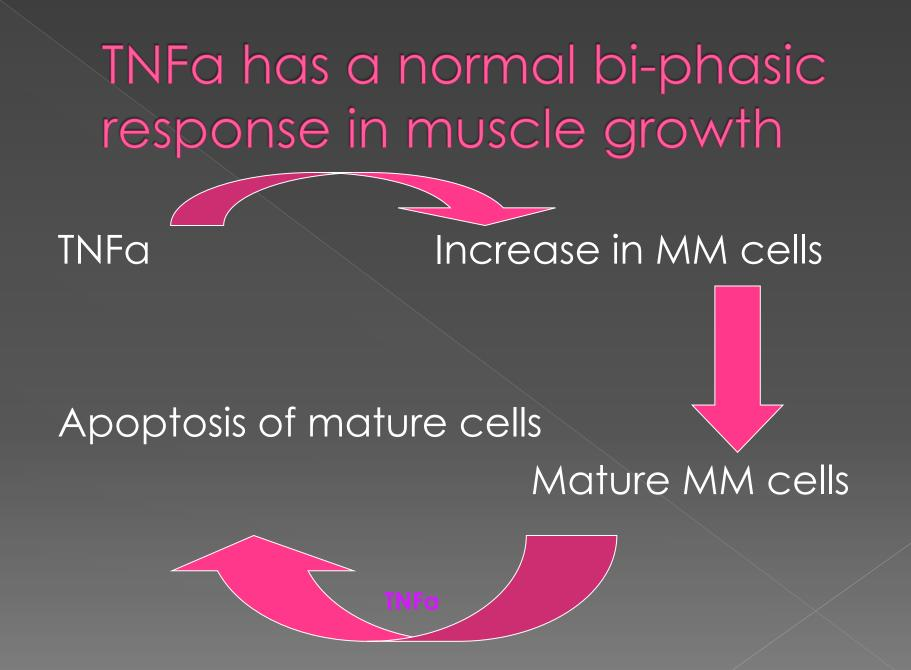
#### Causes muscle atrophy

- Increases proteolysis
- Inhibits insulin affect upon muscles
- Blocks glycogen uptake in muscles

#### Chronic increase:

- Inhibits skeletal muscle synthesis
- Causes skeletal muscle myopathy

Yi-Ping Li and Michael B Reid; Current Opinion in Rheumatology 2001 Respiratory Research 2001



# IL-6

### Pro-inflammatory cytokine

Normally produced by working muscles

Controlled by:

#### > TYPE OF EXERCISE

- Eccentric > Concentric
- Endurance > resistance
- Dependent on effort and time
- > Glycogen availability
- > Normal response

#### Metabolism control

- Glucose homeostasis
  - Insulin-stimulated glucose disposal
- ► Lypolysis
  - Fatty acid oxidation

Pederson BK J appl physiol 103; 2007; Winkelmann C; AACN Clinical Issues, 2004

### CYTOKINES and EXERCISE

- Excessive eccentric, endurance and strenuous exercise causes an increase in cytokine production:
  - $\rightarrow$ Local muscle inflammation  $\rightarrow$  Local muscle damage  $\rightarrow$ degrading necrotising mm cells  $\rightarrow$



Requires *†*Glycogen supplies

Moderate progressive resisted exercise programmes:
Reduce normal production of:

- > IL-6
- > TNFa

Improves the bodies homeostasis abilities
 Efficient use of glycogen and Lipolysis
 Less muscle inflammation (lower CRP)

(Kasapis C, J of Am Coll Cardiology 45; 2005)

### AND THEREFORE ARE ANTI-INFLAMMATORY

Greiwe JS; FASEB J 2001, Castaneda C; Am J Kidney Dis. 2004. Gielen S; J Am Coll Cardiol. 2003 Perdersen BK; Pflugers Arch. 2003. Starkie R; FASEB J 2003

# <u>Muscle Repair</u>

#### Satellite Cells

- Muscle precursor cells
- > Replace muscle cells
- Increase number of muscle cells
- > Form new fibres or repair damaged segments
- > Stimulated by exercise

Daily exercise after damage encourages repair.

> Finite number

Max no. @ birth, start to  $\downarrow$  from 9 years

Common Pattern of Weakness in Most Conditions

Hip Abductors
Hip Extensors
Inner range Quads
Plantar flexors

## Causes of Fatigue

Inflammation

Active disease

- Muscle weakness
- Specific muscle fatigue
- Deconditioning
- Reduced Aerobic fitness

Emotional factors

Psychological factors

- > Perception of illness
- Perception of normal fatigue levels

To Explore the Use of the Paediatric QoL Subjective Questionnaire to Assess levels of Fatigue in children with JDM A. Hasson et al – abstract published

- Parent reported PedsQL Fatigue did not correlate with disease activity
- Childs PedsQL Fatigue did correlate with disease activity
- FVAS correlated with disease activity
- There were a number of patients who reported high level of fatigue with no objective markers of disease activity
  - Need to consider psychological factors

# Your Strength and Recovery

#### Maximise what you can

- > Strength
- Stamina specific and general
- > Energy levels
- > Pacing

Oping something is better than nothing!

## Simple vs Complex Exercise

- Simple Exercise (Correct biomechanics)
  - > Hip abduction
  - > Straight leg raise etc

#### Complex exercise (General fitness)

- > Walking
- > Running
- Football

# How to train muscles

- Specific muscles and Aerobic Training
  High repetitions
  - > Less than 15 reps is not effective, ideal is 30 reps
- Low weights (0.5 5kg)
- Regular
  - > 2x week better than 1x week, 4x week is best
- Regular progression
  - Daily/weekly is better than monthly

*Faigenbaum AD*, Rhea MR, Avery D, Hostler D and American College of Paediatrics

Home Management Programme

Easy to do at home Progressive • Functional ? Not too long Once a day

# Suggested HEP

Straight Leg raises
Hip Abductors (backward banana's)
Hip Extensors
Tiptoes 1 leg
? Core central stability

### Knee Straightening

- Vastus Medialis

- Main protector of the knee
- Only extends the last 10 -20' of extension
- The most important muscle for standing and walking straight.
- Easily inhibited
- Straight Leg Raise = most effective exercise

# Hip Abduction

Vital to stabilise the pelvis especially during walking

- Vital for core central stability
- Positioning is vital
  - Slight hip flexion enables Psoas to take over
  - Gluteus medius needs slight extension at hip
  - > External rotation (turning hip out) also inhibits Psoas

### Hip Extensors

Power muscle for walking and climbing stairs

- Knee extended
  - Hamstrings and gluteus maximus
- Knee Flexed
  - > Gluteus maximus only

# Plantar Flexors (Tiptoes)

Propulsion during walking and running
Full strength is single leg stance

- Full stamina
  - > 10 reps 1 leg full ROM





It is important that the muscles increase: STAMINA STRENGTH

However these are lost after 6 weeks of no exercising! (De-conditioning)

If the strength training is maintained long enough (over 4 months) then the memory of the strength remains and regaining lost strength and stamina is easier.

### Aerobic Fitness

- Specific exercises high reps with weights
- Sport (care with biomechanics)
  - > Reduced WB
    - Cycling / swimming / horse riding / rowing etc
  - > Full WB
    - Walking (power) /Running / football / basket ball etc

# Sport

FUN
Varied
Any Sport

Trampolining?

Pain afterwards if common and means you need to do more NOT LESS!

#### NEED TO BE FIT FOR THE SPORT

Table tennis vs Rugby

# **Therapy Principals**

• Progressive, resisted exercises to regain: > muscle balance > control of joint biomechanics Balance and proprioception education • Functional activities Increase generalised stamina Increased confidence with own physical abilities:

- In rehabilitation
- With family

Maillard et al 2004, 2007, 2008, 2009, 2010; Engelbert 2003; Fatoye 2011

Thank You For Listening And GOOD